

## AGENDA SUPPLEMENT (1)

Meeting: Local Pension Board

Place: Kennet Room - County Hall, Bythesea Road, Trowbridge, BA14 8JN

Date: Wednesday 22 May 2024

Time: 10.00 am

The Agenda for the above meeting was published on 14 May 2024. Additional documents are now available and are attached to this Agenda Supplement.

Please direct any enquiries on this Agenda to Stuart Figini of Democratic Services, County Hall, Bythesea Road, Trowbridge, direct line 01225 718221 or email <a href="mailto:stuart.figini@wiltshire.gov.uk">stuart.figini@wiltshire.gov.uk</a>

Press enquiries to Communications on direct lines (01225)713114/713115.

This Agenda and all the documents referred to within it are available on the Council's website at <a href="https://www.wiltshire.gov.uk">www.wiltshire.gov.uk</a>

9 Headlines & Monitoring (HAM) Report (Pages 3 - 12)

Appendix 3 – Wiltshire KPI January 2024 – April 2024

DATE OF PUBLICATION: 17 May 2024



## **Appendix 3 - Administration KPI's**

An analysis of the adminisrative performance over the period

1 January 2024 - 31 March 2024



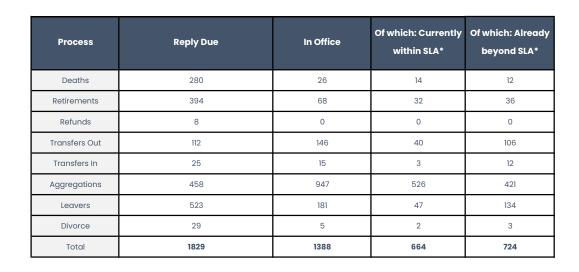
## Internally set targets (Fund)

The Fund's internally set administration targets are set to help met the goals of the Fund's business plan. The Fund also must meet certain disclosure targets, but these will now only be monitored on an exceptions basis (i.e. if we are failing).

Table Performance over 1 January 2024 to 31 March 2024

Priority	Process	SLA (Working	Target KPI	Closing cases prior	Terminated Cases	Cases Open at	Cases received	Cases	Cases open at	Case Change	Completed
Category	Frocess	days)	Tulget KFI	report	Terminatea Cases	Start	Cuses received	processed	end	Cuse Change	on target
High	Deaths	5/10/20 days	95%	298	12	286	435	415	306		77%
High	Retirements	10/20 days	95%	324	0	324	759	621	462		55%
High	Refunds	10 days	95%	20	12	8	165	165	8		99%
Medium	Transfers Out	10/20 days	90%	306	73	233	288	263	258		52%
Medium	Transfers In	10/15/20 days	90%	36	13	23	32	15	40		60%
Medium	Aggregations	23 days - 1 year	90%	1244	263	981	1081	657	1405		78%
Medium	Leavers	23 days - 46 days	90%	946	191	755	2045	2096	704		85%
Medium	Divorce	20 - 25 days	90%	25	6	19	60	45	34	•	73%

\*red alert shown for anything below 10% of tolerable performa





\*Table 1 shows the Fund's process times against the timeframes set out

in the administration strategy

\*shows in office cases only



Table 2: Monthly breakdown of completion on target percentage

					Financial QTR3 Jul – Sept 2023	Financial QTR4 Oct - Dec 2023	Financial QTR1 Jan – Mar 2024	January	February	March	April
Priority	Process	SLA (Working	Tolerable Performance								
Category	1100000	days)									
₽ <sub>P</sub>	Deaths	5/10/20 days	95%	85%	81%	92%	77%	71%	82%	73%	77%
<b>G</b> h	Retirements	10/20 days	95%	81%	58%	70%	55%	57%	57%	50%	59%
<b>Ug</b> h	Refunds	10 days	95%	97%	100%	100%	99%	99%	100%	100%	100%
Medium	Transfers Out	10/20 days	90%	37%	61%	66%	52%	55%	48%	49%	61%
Medium	Transfers In	10/15/20 days	90%	58%	71%	68%	60%	57%	75%	50%	50%
Medium	Divorce	20 - 25 days	90%	95%	89%	80%	73%	83%	83%	40%	51%
Medium	Aggregations	23 days - 1 year	90%	61%	84%	83%	78%	86%	78%	64%	66%
Medium	Leavers	23 days - 46 days	90%	51%	77%	79%	85%	86%	83%	82%	84%

\*red alert shown for anything below 10% of tolerable performance



### Table 3: 'In Office' (as at 31 March 2024)

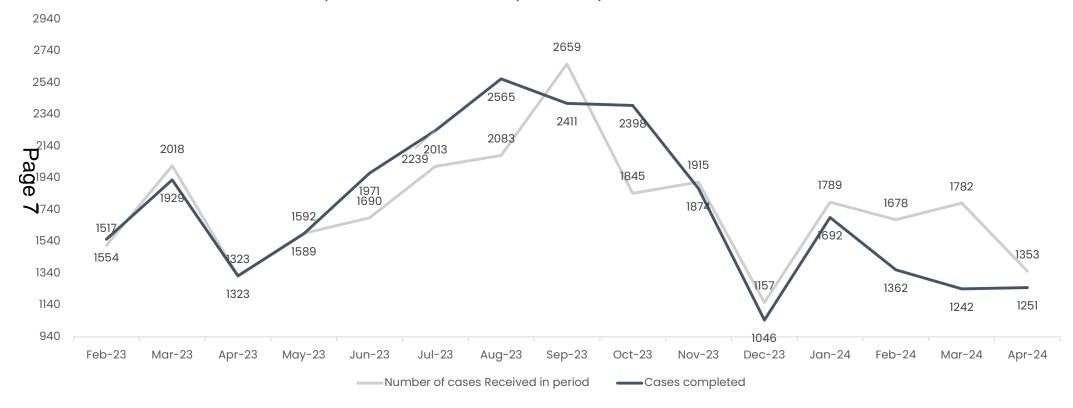
\*"In Office" refers to any cases that are currently ready to be worked on

			Age analysis (working da	ys)						
Priority level	Process	Process	1-40	2-6 months	6-12months	lyear +	2year +	3year +	4 year +	Total
High	Deaths	Deaths	14	3	8	1	0	0	0	26
(Øgh	Retirements	Retirements	60	5	0	3	0	0	0	68
High	Refunds	Refunds	0	0	0	0	0	0	0	0
Medium	Transfers Out	Transfers Out	75	69	2	0	0	0	0	146
Medium	Transfers In	Transfers In	8	7	0	0	0	0	0	15
Medium	Aggregations	Aggregations	370	397	63	33	84	0	0	947
Medium	Leavers	Leavers	52	6	54	55	11	3	0	181
Medium	Divorce	Divorce	2	3	0	0	0	0	0	5

<sup>\*</sup>The leaver and aggregation scores are reliant on bringing case numbers down and therefore the existing KPI target scores are likely to worsen while older cases are cleared. With both Officers and Hymans working on aggregations we can see that this is starting to have an impact on the statistics.



## Comparison of cases completed in period vs cases received

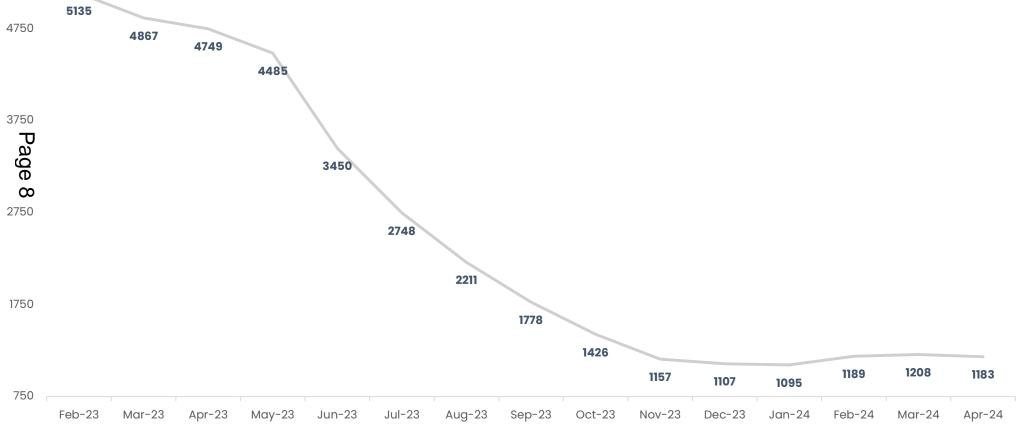


## Open cases over SLA





5750



Cases over SLA



### 4. i-Connect onboarding progress figures at end of period

\* I-Connect onboarding resumed with effect from 01/02/2024\*

Manual Submissoins	42	23%
Onborded	137	77%
Total	179	100%



Completed 14/05/2024

### 5. MSS (My Wiltshire Pension) take up

	Active	Deferred	Total
Registered	12,569	14,154	26,723
Total	23,451	30,708	54,159
Percentage	43%	57%	100%

<sup>\*</sup>Excludes members with password resets or disabled account.

# Page 10

### Internal targets - Employers



### 6. i-Connect submission performance - as at 30/04/2024

		Feb			Mar			Apr	
			Submitted on			Submitted on			Submitted
Size of Scheme	On-time	Late	Target	On-time	Late	Target	On-time	Late	on Target
Small	21	26	45%	27	64	30%	23	64	26%
Medium	0	2	0%	2	8	20%	1	9	10%
Large	0	0	0%	2	2	50%	0	64	0%
Total	21	28	43%	31	74	30%	24	137	15%

<sup>\*</sup>size of scheme - small <250members, medium 250 members +, large >1000 members

Completed 14/05/2024

<sup>\*</sup>Newly onboarded employers are not included with the performance statistics as typically more support is needed in the initial months and therefore the normal deadlines do not apply.

<sup>\*</sup>All employers onboarded on to i-Connect are required to submit their return by the 10th of the month following the month the data relates to.

<sup>\*</sup>Figures pulled within the period 01/02/2024 - 30/04/2024 - any submissions outside these date will not be included

#### tPR Data performance measures

The Pension Regulator (tPR) helps regulate each LGPS's Fund compliance with various legislation. In respect of administrative performance, tPR focuses on Common and Conditional data measures. The Fund is required to submit its scores against these measures each year as part of its Scheme Return

98

### tPR Common Data

Percentage score at 30 April 2024

Common Data various data measures it expects all Pension Funds to hold (e.g., name, address etc).



### tPR Conditional Data

Percentage score at 30 April 2024

Conditional/Scheme Specific data scores are those data types which are needed for the administration of that specific scheme. For the LGPS, the Scheme Advisory Board (SAB) has determined the relevant data items.



### **Active Annual Benefit Statements (ABS)**

Percentage score at 30 April 2024

+0.1% increase since 31 August 2021

The fund is required under the LGPS Regulations to produce active ABSs by the 31 August of each year The Fund currently uploads all ABS to the member portal.

The active Annual Benefit Statement score is slightly short of the target of 99%. Most of failures relate to Swindon Borough Council employees, due to their ongoing administrative difficulties following their change of payroll system early this year.

However, this score is still relatively high compared to previous years:

2022; 98.7% 2021: 99.5%; 2020: 96.9%; 2019: 95.0%; 2018: 93.9%.



### **Pension Saving Statements**

Percentage score at 30 April 2024

All Pension Saving Statements (relating to annual allowance tax charges) were sent on time despite a number of delays with receiving data from certain employers (in particular, Swindon Borough Council). All active members were analysed (c23,000) to see whether they exceeded

the annual allowance limit and the final exercise resulted in 90 statutory statements being sent and 36 members being likely to need to pay a tax charge.

This page is intentionally left blank